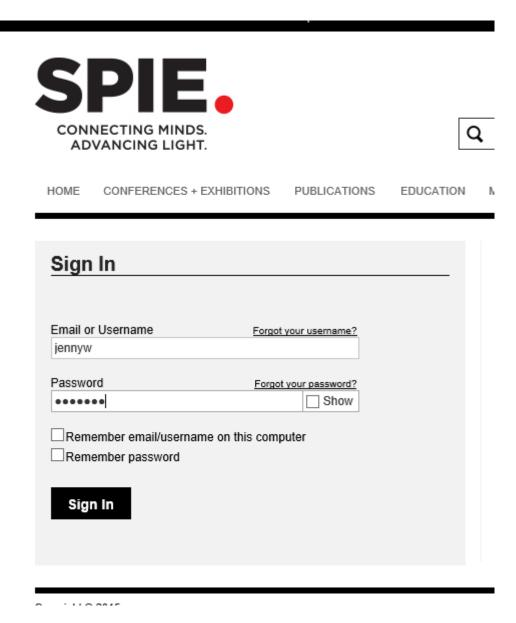
## **EMLC 2016 Submission Instructions**

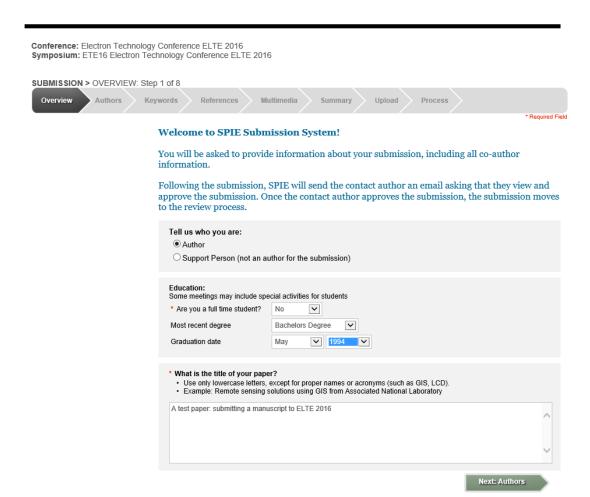
Manuscript submission link:

http://spie.org/submissions/submit/overview.aspx?EventId=2239049

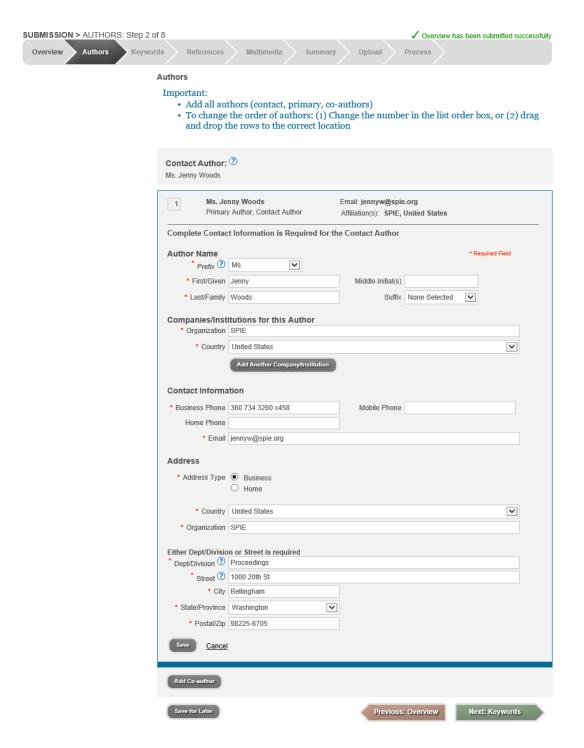
Upon clicking the above link, sign in to your SPIE.org account. If you do not have a SPIE.org account, then you will need to create one.



#### Step 1. Enter your paper's title.



# Step 2. Enter the contact author and coauthors. The <u>contact author</u> is the only author with access to the submission.



## Step 3. Enter your key words.



#### Keywords

Keywords are used to search for your paper both on SPIE websites and on search engines. Use distinct words or phrases that will uniquely identify your paper.

- Enter up to 8 words or phrasesEnter one word or phrase per box

| Save for Later | Previous: Authors Next: References |
|----------------|------------------------------------|

#### Step 4. Enter your references.

SUBMISSION > REFERENCES: Step 4 of 8 Authors Keywords References Multimedia Summary Upload Process

> Your references are turned into hyperlinks in the SPIE Digital Library by associating the citations with DOIs using CrossRef, a citation-linking platform. This allows readers to move from one article to another at the citation level. The references in your uploaded manuscript will not be altered in any way.

- Enclose the reference number in square brackets, e.g. [1]
- · List authors by last (family) name, a comma, and then first name initial, e.g. Jones, A.
- Enclose journal articles and proceedings paper titles in quotes, e.g. "title,"
- Enclose book titles in square brackets, e.g. [book title]
- Enclose the year of publication in parentheses, e.g. (1987)
- · Separate items with commas (place the comma inside the quotation marks for "title,")

#### **Example References**

- Journal Article
  [1] Davis, A. R., Bush, C., Harvey, J. C. and Foley, M. F., "Fresnel lenses in rear projection displays," SID Int. Symp. Digest Tech. Papers 32(1), 934-937 (2001).
- Conference Proceedings Paper
  [2] Van Dertofske, J. F., "Computer modeling of LED light pipe systems for uniform display illumination," Proc. SPIE 4445, 119-129 (2001).
- Book
  [3] Booth, N. and Smith, A. S., [Infrared Detectors], Goodwin House Publishers, New York & Boston, 241-248 (1997).
- Web Site (Note: Web sites will not format)
  [4] N. Myhrvold, "Confessions of a cybershaman," Slate, 12 June 1997, http://www.slate.com/CriticalMass/97-06-12/CriticalMass.asp (19 October 1997).
- Other (Note: Interviews and miscellaneous type references will not format)
  [5] Jones, C.J., Director, Miscellaneous Optics Corporation, interview, Sept. 23 2011
  [6] FamilyName, GivenName Initial., "Title," Source, pg# (year).



#### Step 5. Multimedia (optional)

\*If you choose to submit multimedia files, your paper must contain a screenshot for each video or audio file. Include a descriptive caption beginning with 'video 1, or audio 1, and include this link: <a href="http://dx.doi.org/doinumber.goes.here">http://dx.doi.org/doinumber.goes.here</a>



You may associate video or audio files with your manuscript to better communicate your paper's main points.

To include a multimedia file in the online publication of your paper follow these steps:

You may add up to 10 multimedia files. Files must be one of the types noted here (10 MB limit).

 $\begin{tabular}{ll} \bf Video: mpeg, mov (Quicktime), wmv (Windows Media Player), or swf (Flash) file formats {\bf Audio: } wav, mp3 file formats {\bf Sudio: } wav, mp3 file format$ 

Create a representative screenshot for each video or audio file and place them in your paper as you would a regular figure. Include a descriptive caption beginning with Video 1,
 Audio 3, etc. At the end of the caption, include this line:

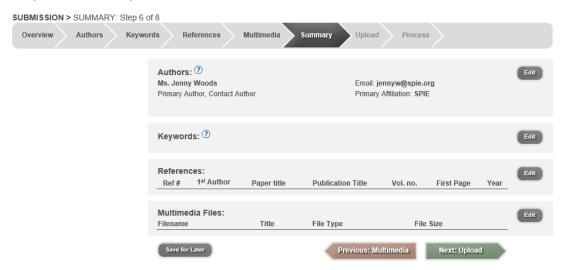
http://dx.doi.org/doi.number.goes.here

SPIE staff will edit this line text and link it to the archived multimedia file.

To change the order of the files, drag the rows to the correct location.

| Title<br>There are | Play<br>no Multimedia | Filename<br>files associated with thi | File Type is submission.    | File Size             |
|--------------------|-----------------------|---------------------------------------|-----------------------------|-----------------------|
| To upload a        | a new file (10 N      | 1B Limit), select it below            | and click then click on the | Browse Upload File    |
| Save for L         | ater                  |                                       | Previous: Ref               | erences Next: Summary |

## Step 6. Summary



## Step 7. Upload manuscript file

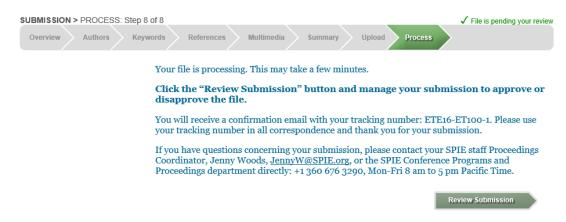


#### Please be aware of the following before you begin to upload:

- Preferred file format is Microsoft Word or Postscript.
  PDF format is also acceptable.
  File types: .docx, .doc, .rtf, .ps, .prn, .pdf
  See <a href="http://spie.org/x14101.xml">http://spie.org/x14101.xml</a> for formatting information.

| Upload Manuscript  * What page size is this file? ? | US Standard (8.5"x11") 🔽  |
|---|---|
|   | File uploaded successfully  |
| * Select file:                                      |   |
|   | Browse Upload File  |
| 1   | District Spicad inc   |
|   | Special in |
| Save for Later                                      | Previous: Summary Next: Process   |

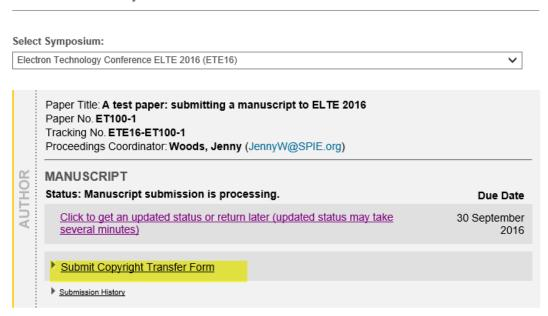
#### Step 8. Your paper is automatically assigned a tracking number.



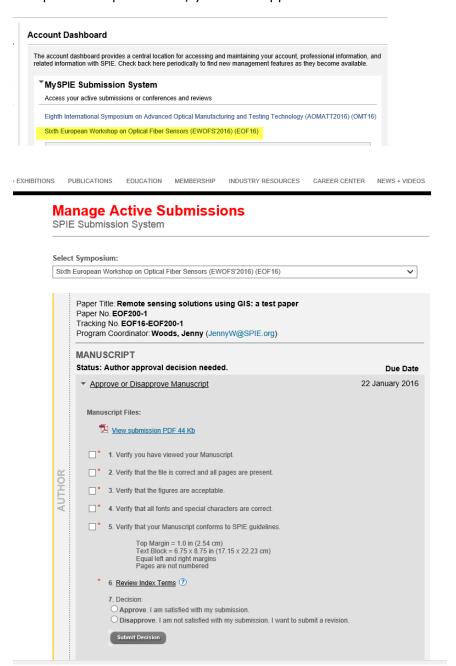
Return to your account at <a href="http://spie.org/myaccount">http://spie.org/myaccount</a> to review the manuscript PDF and complete the submission. Also, submit your SPIE Transfer of Copyright form.

# Manage Active Submissions

SPIE Submission System



**Review and approve submission.** Return to your account at <a href="http://spie.org/myaccount">http://spie.org/myaccount</a> to complete the submission. If the manuscript PDF is acceptable for publication, you must approve of it.



#### And Finally...Submit your SPIE Transfer of Copyright

A link should appear on the submission wizard for you to submit your copyright form. If you do not see the copyright link, then please download the form at <a href="http://spie.org/x14109.xml">http://spie.org/x14109.xml</a>. Email your signed form to <a href="mailto:copyrights@spie.org">copyrights@spie.org</a>.